

**BM-PM Series** 

BM 210P-132DG

Bifacial Dual Glass Monocrystalline Module

# B Dual glass series 210P-132DG

Efficient bifacial PERC monocrystalline silicon half-piece solar module



Maximum power

output of module



efficiency

Aaximum module



Power tolerance

			1
			8. 25. (1997)
			0
	3		
	Line in the		

## Boamax's long-term stable quality is trustworthy

- Automatic production line and leading photovoltaic technology
- EL testing is performed before and after lamination, effectively ensuring the reliability of the components.



MBB welding strip design optimizes optical and electrical properties of modules



**PID** 

Additional safety brought by fire rating A

Optimized packaging materials and strict process scheme ensure the PID resistance of modules

- Passed various long-term reliability tests
- Strict international standard management systems are adopted, including ISO 9001, ISO 14001, and ISO 45001.

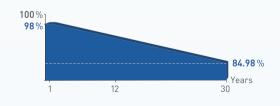




effectively reducing BOS and LCOE

Advanced non-destructive slicing technology, with small battery damage and low impact of cracking

# Industry leading linear warranty



**12**-year warranty on materials and process **30**-year linear warranty

Excellent warranty, with a commitment to a 30-year power warranty and a linear power attenuation of 0.45%



Bifacial Dual Glass Monocrystalline Module

### 645-670W

# Electrical performance parameters STC

Power output	Pmax(W)	645	650	655	660	665	670
Operating voltage of maximum power point	Vmp(V)	37.69	37.87	38.05	38.23	38.41	38.59
Operating current of maximum power point	Imp(A)	17.11	17.16	17.21	17.26	17.31	17.36
Open-circuit voltage	Voc(V)	45.29	45.49	45.69	45.89	46.09	46.29
Short-circuit current	lsc(A)	18.13	18.18	18.23	18.28	18.33	18.38
Module efficiency	[%]	20.30	20.46	20.62	20.77	20.93	21.09
Power tolerance	(W)			0~	+5		

\*STC testing conditions: atmospheric quality AM1.5, irradiance 1000 W/m², cell temperature 25 °C

# Electrical performance parameters NMOT

Power output	Pmax (W)	484	488	494	498	502	506
Operating voltage of maximum power point	Vmp (V)	35.02	35.17	35.32	35.47	35.62	35.77
Operating current of maximum power point	Imp (A)	13.83	13.89	13.98	14.04	14.09	14.15
Open-circuit voltage	Voc(V)	42.75	42.93	43.11	43.29	43.47	43.65
Short-circuit current	Isc (A)	14.53	14.57	14.61	14.65	14.69	14.73

\*NMOT testing conditions: irradiance 800 W/m<sup>2</sup> ambient temperature 20 °C, wind speed 1 m/s

#### **Electrical performance** Bifacial power gain (taking back irradiation ratio of 10 % as an example) parameters Power output Pmax(W) 694 697 702 705 710 714 Operating voltage of maximum power point Operating current of maximum power point Vmp(V) 37.75 37.88 38.01 38.14 38.27 38.40 Imp(A) 18.38 18.41 18.47 18.48 18.55 18.59 Open-circuit voltage Voc(V) 45.33 45.53 45.73 45.93 46.13 46.33 Short-circuit current lsc(A) 19.67 19.37 19.43 19.49 19.55 19.61 22.33 Module efficiency [%] 22.45 22.60 22.70 22.86 22.99 Irradiation ratio sc(A) 10%

#### **Electrical performance** parameters

Cell arrangement	132 pieces (6*22)			
Module dimension	2384*1303*35mm			
Weight	38.7kg			
Front glass	2.0mm, high transparency coated glass			
Rear glass	2.0mm, semi-tempered glass			
Frame	Aluminum alloy with anode oxide film			
Junction box	Protection level IP68			
Cable	4mm², with a positive wire length of 300mm and a negative wire length of 300mm			
Number of diodes	3			
Wind pressure/snow pressure	2400 Pa/5400 Pa			
Connector	PV-H4			

### Temperature characteristic

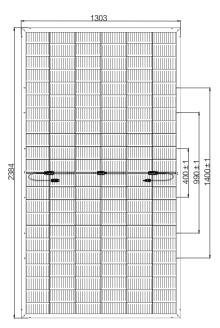
Nominal operating temperature of cell	45+2°C
Temperature coefficient (Isc)	+0.05%/°C
Temperature coefficient (Voc)	-0.28%/°C
Temperature coefficient (Pmax)	-0.34%/°C

Packing method	
Pieces per box	31 pieces
Loading capacity of 17.5 m flatbed trailer	744 pieces

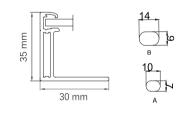
Limit parameters -40~+85°C Operating temperature 1500V DC Maximum system voltage 30A Maximum rated current of fuse





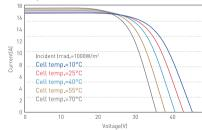







### **Curve chart**

Current and voltage curves at different temperatures (670W)



Current and voltage curves/power voltage curves at different irradiance (670W)



Website: http://www.boamax.com Email: Businesses@boamax.com

In the event of any changes in product dimensions and specifications, the latest information shall prevail without prior notice.